

C2-A4 Compression Latch

Lever latch · Access indicator

Features

- Visual access status
- Easy grip adjustment
- Push button actuation
- Integrated bumper screw
- NEMA 4 and IP65 enabled using supplied gasket

Installation Notes

 For door thickness greater than 5, calculate screw length using the following formula: Door thickness +12

Material

 Zinc alloy, powder coated or chrome plated and steel, zinc plated

Product Performance

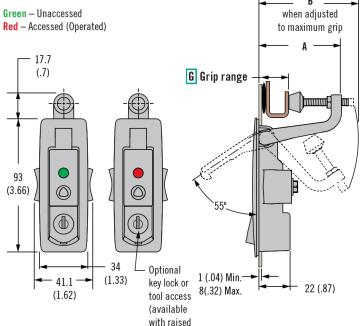
Maximum static load: 200 N

Accessories

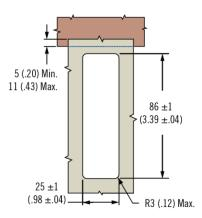
Indicator reset key (C2-26-301-05)







Panel Preparation



L Lock Styles







trigger only)





Key-locking keyed CH751

4 (.16) Hex recss

No. 2 Phillips recess

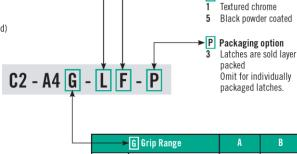
Railway Standard

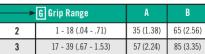
Slotted Recess

F Finish

L Lock style ← 1 Non-locking raised trigger

- Key-locking raised trigger keyed CH751 (two flat keys supplied)
- 3 Flush trigger non-locking
- 4 (.16) Hex recess raised trigger
- 10 No. 2 Phillips raised trigger
- 13 Locking without lock core (contact Gripwell for lock core options)
- 14 Railway standard
- 15 Hex recess raised trigger
- 16 Slotted recess raised trigger





southco

We are proud to be Southco's authorized distributor of over 20 years